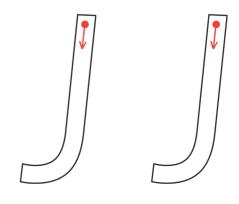
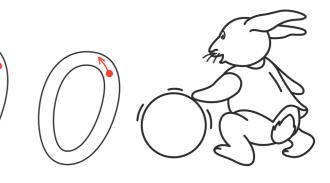


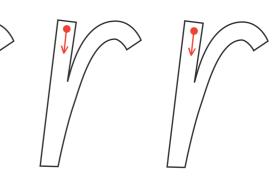


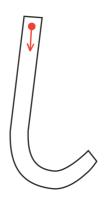
Start at the red dots. Follow the arrows. Contents Clockwise movement nN, rR, mM, hH, kK, bB, pP ...... 32 Patterning exercises 3 Downstroke movement Anti-clockwise movement uU, yY, vV, wW, aA, dD, Numerals 60 PM Handwriting K learning features Start at the red dots. Follow the arrows Patterning exercises for tracking, to Numerals and practise directional number words for flow related to letter tracing and copying formation and to develop fine motor skills R Illustrations to support understanding Large tracking m One double-page spread Illustration for Large tracking for each letter; letters lower-case and a colouring in, model of the of the letter, with grouped by movement phonetically lower-case letter, and ordered by related to the dots and directiona with starting dot increasing difficulty letter and directional arrows ≱ ⊞⊡⊞ 3 house Pattern clusters for tracking or tracing QR code linked to online extension exercise on selected pages Pattern clusters embedded within has Practising the has an illustration to lower-case letter within assist memory a PM high-frequency word, in 15mm lines 38 Clock Shaded head, body and tail Tracing the Practising the capital Tracking the character to assist with letter in 15mm lines lower-case letter lower-case letter on a baseline placement of letters on the lines

4

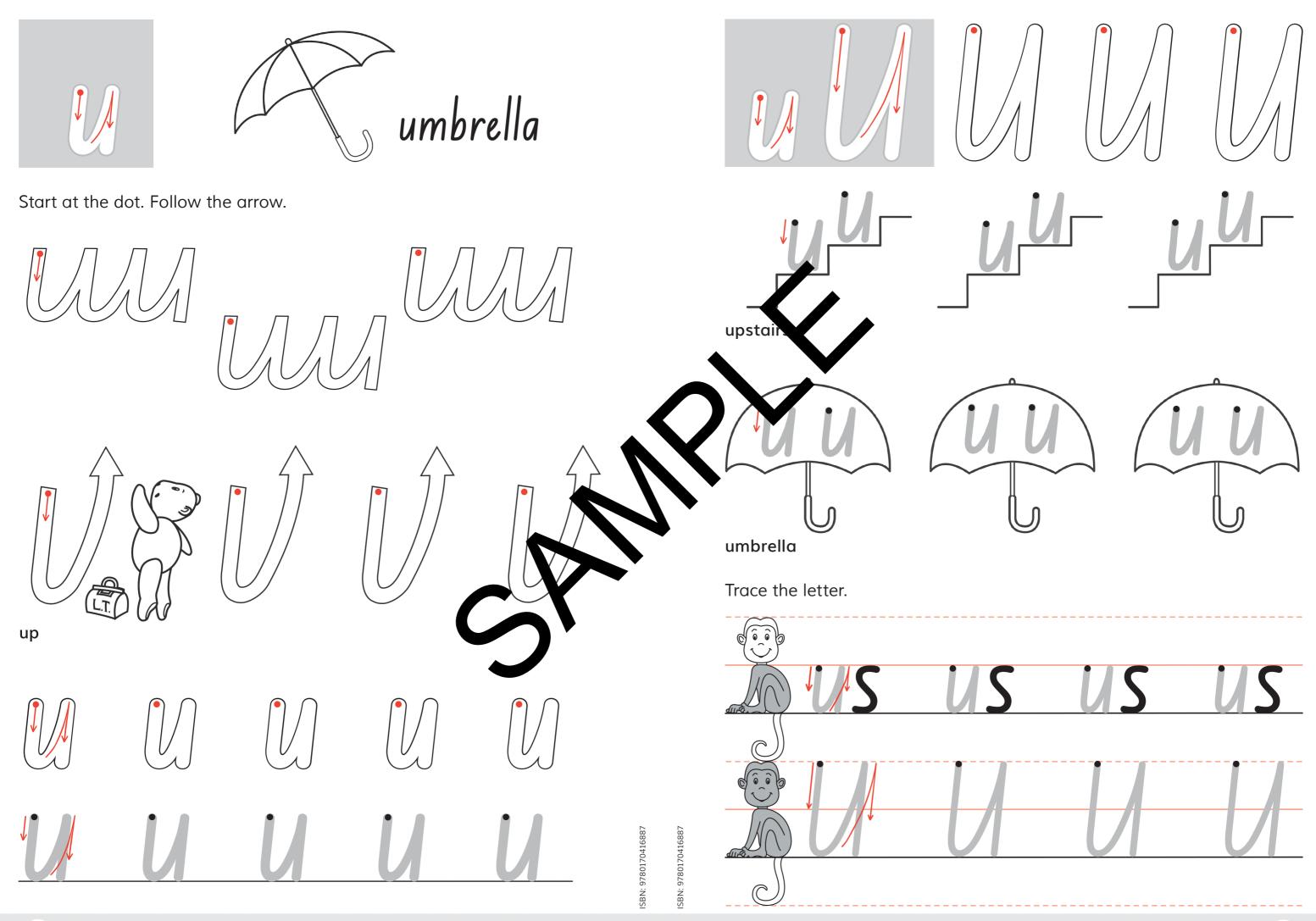












9

